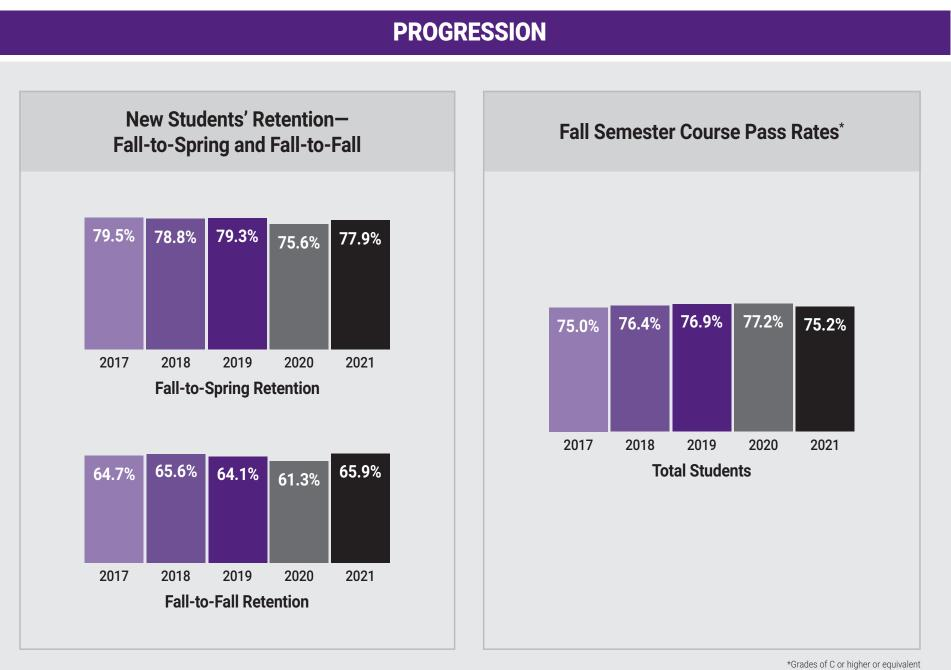
MONTGOMERY COLLEGE



Student Success Score Card

MONTGOMERY COLLEGE


Data compiled October 2022

Fall 2021 New Students' Retention—Fall-to-Spring and Fall-to-Fall

6

•

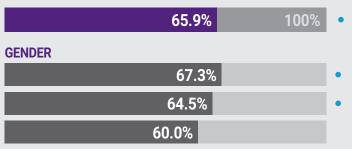
.



ETHNICITY/RACE

| | - | | |
|-------------------------------|-----------|-------|--------|
| American Indian/Alaska Native | | | 100.0% |
| Asian | | 81.4% | |
| Black/African American | | 77.2% | |
| Hawaiian/Pacific Islander | 50.0% | | |
| Hispanic | | 76.8% | |
| International | | 82.3% | |
| Multi-Race | | 69.5% | |
| White | | 77.7% | |
| Unknown | 50.0% | | |
| | AGE GROUP | | |
| 19 or Younger | | 79.7% | |
| 20-24 | | 69.8% | |
| 25 or Older | | 69.4% | |

% RETENTION IN FALL 2022



ETHNICITY/RACE

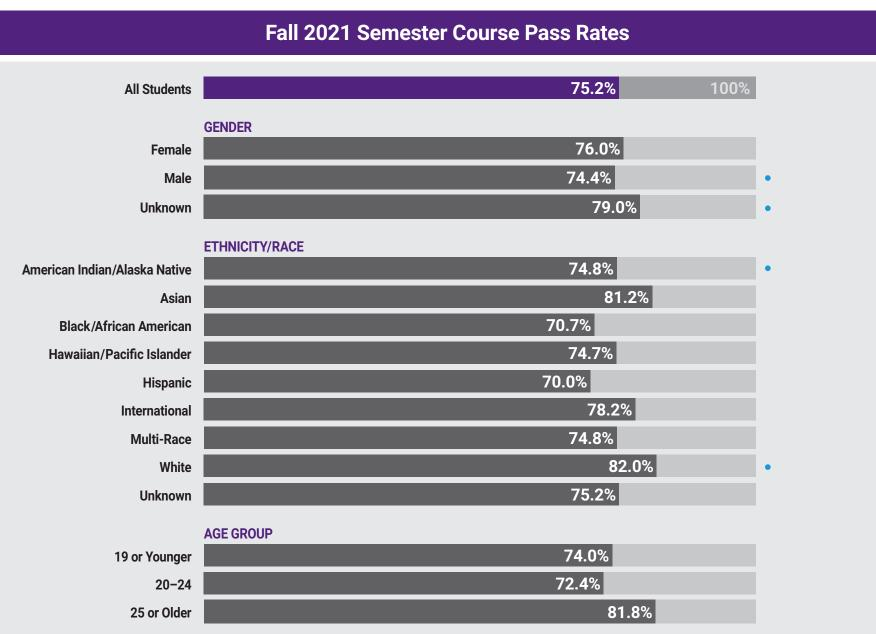
| 100.0% | • |
|--------|---|
| 73.6% | • |
| 64.8% | • |
| 50.0% | |
| 66.3% | • |
| 69.9% | • |
| 57.1% | • |
| 60.7% | • |

AGE GROUP

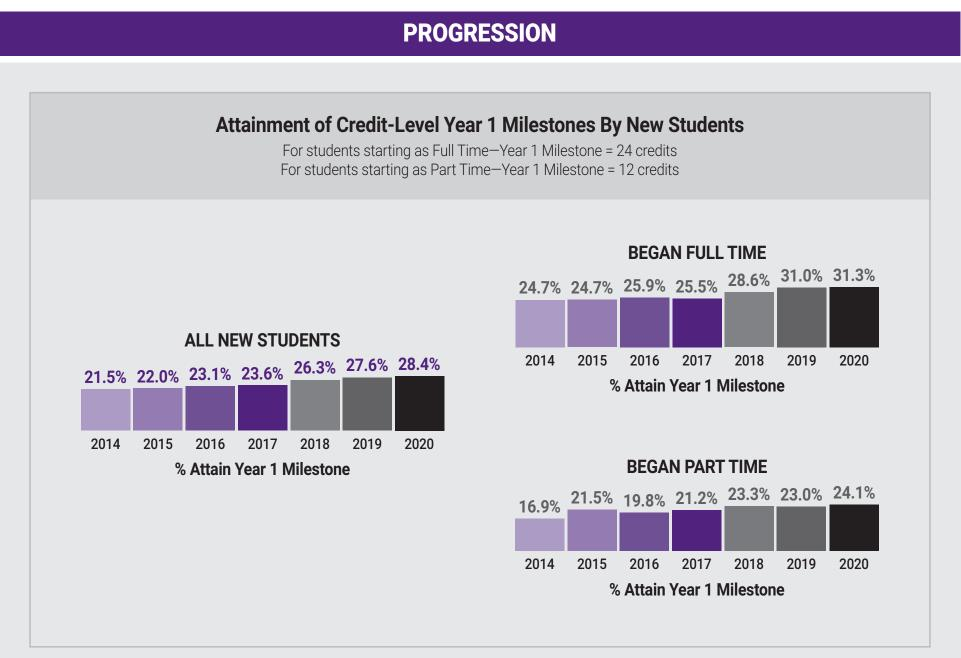
| | 68.9% | • |
|-------|-------|---|
| 52.7% | | • |
| 50.9% | | |

50.0%

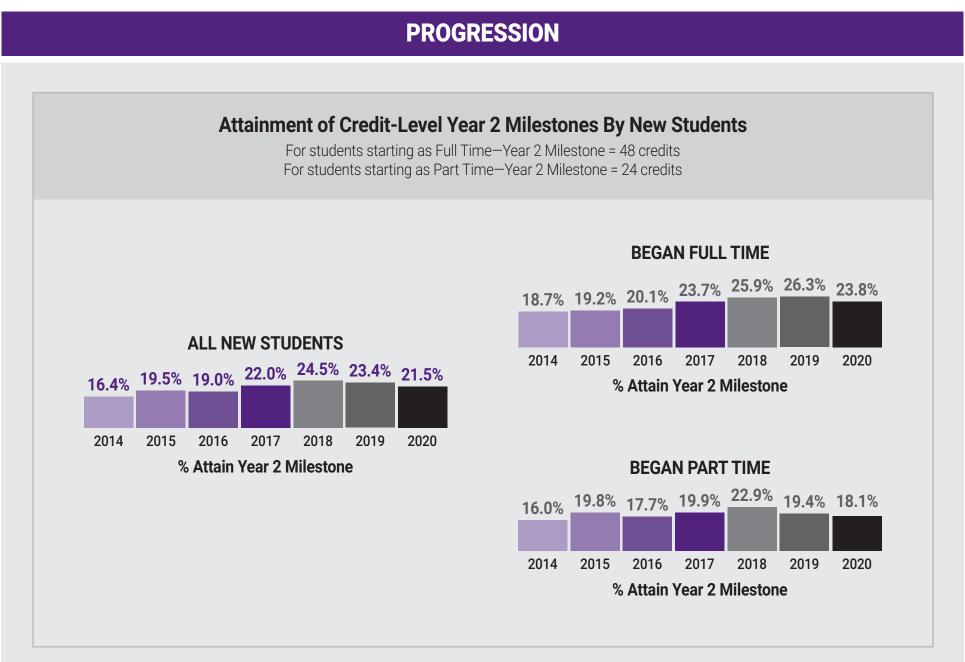
MONTGOMERY COLLEGE



MONTGOMERY COLLEGE



MONTGOMERY COLLEGE



Student Success 7 Score Card

MONTGOMERY COLLEGE

Data compiled October 2022

Fall 2020 Attainment of Credit-Level Milestones By New Students For students starting as Full Time—Year 1 Milestone = 24 credits • Year 2 = 48 credits For students starting as Part Time—Year 1 Milestone = 12 credits • Year 2 = 24 credits

| TOTAL | % Attain Year 1 Milestone | % Attain Year 2 Milestone |
|--------------|------------------------------|------------------------------|
| All Students | 28.4% • | 21.5% |
| Full Time | 31.3% • | 23.8% |
| Part Time | 24.1% • | 18.1% |

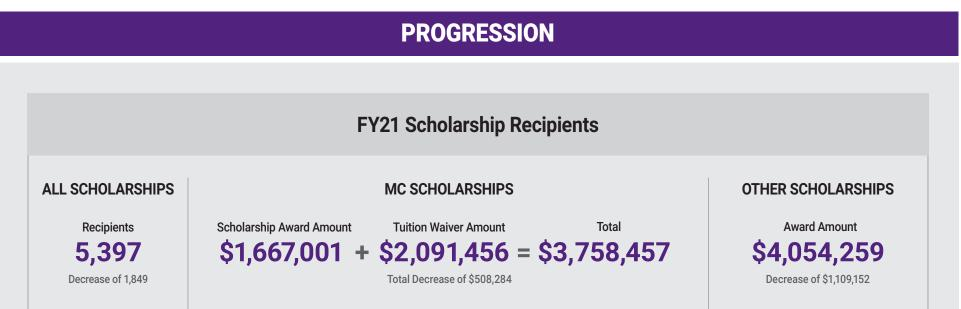
| | % Attain Year 1 Milestone | % Attain Year 2 Milestone |
|-----------------|------------------------------|------------------------------|
| GENDER | | |
| Female | 29.9% • | 21.9 % |
| Began Full Time | 32.9% | 24.6% |
| Began Part Time | 25.3% | 17.7% |
| Male | 27.0% • | 21.1% • |
| Began Full Time | 30.0% • | 23.1% • |
| Began Part Time | 22.8% • | 18.3% • |
| Unknown | 21.3% | 19.1% • |

| | % Attain Year 1 Milestone | % Attain Year 2 Milestone | |
|-----------------|------------------------------|------------------------------|--|
| AGE GROUP | | | |
| 19 or Younger | 29.9 % | 22.9 % | |
| Began Full Time | 33.1% • | 25.2% | |
| Began Part Time | 23.8% | 18.4% | |
| 20–24 | 19.2% • | 16.3% | |
| Began Full Time | 14.6% | 10.0% | |
| Began Part Time | 22.0% • | 20.1% • | |
| 25 or Older | 24.4% • | 14.6% • | |
| Began Full Time | 15.5% | 14.3% • | |
| Began Part Time | 27.7% • | 14.7% • | |

| | % Attain Year 1 Milestone | % Attain Year 2 Milestone |
|---------------------|------------------------------|------------------------------|
| ETHNICITY/RACE | • • • | |
| Am. Indian/AK Nativ | | 0.0% |
| Began Full Time | 0.0% | 0.0% |
| Began Part Time | 0.0% | 0.0% |
| Asian | 39.8% | 30.8% |
| Began Full Time | 42.6% | 33.3% |
| Began Part Time | 33.3% • | 24.8% |
| Black/African Am. | 21.3% • | 16.4% |
| Began Full Time | 23.8% • | 18.4% |
| Began Part Time | 18.0% | 14.0% |
| Hawaiian/PI | 87.5% • | 57.1% • |
| Began Full Time | 66.7% • | 33.3% • |
| Began Part Time | 100.0% • | 75.0% • |
| Hispanic | 26.5% • | 19.3% • |
| Began Full Time | 27.0% • | 20.6% |
| Began Part Time | 25.9% • | 17.2% • |
| International | 29.9 % • | 25.2% |
| Began Full Time | 33.3% | 30.0% • |
| Began Part Time | 24.6% | 17.5% |
| Multi-Race | 23.0% | 14.8% |
| Began Full Time | 22.1% | 13.0% |
| Began Part Time | 24.1% | 17.2% • |
| White | 35.2% • | 26.6% • |
| Began Full Time | 43.9% • | 30.8% • |
| Began Part Time | 25.5% | 21.9% |
| Unknown | 9.1 % | 9.1% |
| Began Full Time | 20.0% | 0.0% |
| Began Part Time | 0.0% | 16.7% |

Improvement over previous year

MONTGOMERY COLLEGE



MONTGOMERY COLLEGE

Data compiled October 2022

FY21 Scholarship Recipients

| | | All Scholarships Recipients | MC Scholarships Award Amount | Tuition Waivers Award Amount | Other Scholarships Award Amount |
|----------------|-------------------------------|--------------------------------|---------------------------------|---------------------------------|------------------------------------|
| TOTAL | All Students | 5,397 | \$1,667,001 • | \$2,091,456 | \$4,054,259 |
| | | | | | |
| GENDER | Female | 3,496 | \$1,173,635 • | \$1,258,632 | \$2,616,876 |
| | Male | 1,901 | \$493,366 | \$832,824 | \$1,437,383 |
| | | | | | |
| ETHNICITY/RACE | American Indian/Alaska Native | 9 | \$10,112 • | \$4,083 | \$4,442 |
| | Asian | 509 | \$253,946 | \$214,724 | \$452,811 |
| | Black/African American | 1,077 | \$395,078 | \$385,771 | \$1,110,975 |
| | Hawaiian/Pacific Islander | 8 | \$4,967 • | \$607 | \$3,250 • |
| | Hispanic | 886 | \$437,176 • | \$231,098 | \$1,055,156 |
| | Multi-Race | 123 | \$55,935 | \$54,605 | \$141,868 • |
| | International | 472 | \$253,595 | \$69,632 | \$626,155 |
| | White | 2,198 | \$244,573 | \$1,094,088 | \$639,509 |
| | Unknown | 115 | \$11,619 • | \$36,848 • | \$20,093 |

Student Success Score Card

MONTGOMERY COLLEGE

Data compiled October 2022

Expenditures from Unrestricted General Current Fund

